

HARDIN POLICE DEPARTMENT



2022 Annual Report



Mayor, City Council, and Hardin residents:

On behalf of the men and women of the Hardin Police Department, it is my privilege to present to you the 2022 Annual Report of the Hardin Police Department. The report summarizes the incredible work that was completed by the men and women while providing 24 hours service to the Citizens and visitors of the City of Hardin, a year that came with many struggles. The Hardin Police officers have worked diligently and accomplished building a department that its fundamental belief is integrity and professionalism this past year.

The Officers and civilian staff that the City of Hardin has hired, worked tirelessly every day to assist and perform the duties to enhance the Vision and Mission of this Department. Without their dedication this would have not been possible. The support from our Mayor, City Council and City Staff has increased our commitment to the City of Hardin. We will continue to engage our community to build even more trust and strengthen transparency.

As your new Police Chief and a new police department, I can not express that without your support, the past year would not have been possible, Thank you for your continuing support.



The City of Hardin Police Department officially became operational December 31, 2021 at 0600 hours. During 2022, Hardin Police Department added five (5) new officers, and one (1) Admin Asst/TAC/Records person. The current roster is as follows: Chief, six (6) officers, and the Admin/TAC. We had 2 officers resign, one on January 17, 2022 and the other on July 15, 2022.





We are still actively recruiting for additional officers. During this year we negotiated a school resource officer position that will be activated in mid-February 2023. We also received a Grant



to purchase a K-9 vehicle and should be activated in 2023 as well. We also asked for and received access to both the state and federal surplus systems, which we hope will allow us to keep our operational expenditures down.

Due to issues beyond our control, in April 2022 Big Horn County Dispatch no longer provided services for us. 911INet became our dispatch Center with a new radio system and answering point. We added text to 911 capabilities to support our efforts with assistance from the State of Montana. 911INet became the 24-hour monitoring service and we also monitored the program from our office during office hours. CodeRED was added to our service late in the year with a missing juvenile being the first call utilizing the service. We also added the IPAWs Notification system to our Department to ensure our ability to notify the public of emergency conditions as warranted.



We have created and published our own Web page (hardinpd.com) which is linked to the city website, as well as a Facebook page to help distribute information to the community.





We instituted monthly Community meetings for the public to get information on keeping themselves from becoming a statistic. These meetings also provide the citizens the abilities to discuss important issues with the chief and officers. One of our goals in the community policing program is to provide transparency to the community so our operations as can be safely provided.

Our Mission and Vision statements were created and submitted to the Department by Citizens who attend the Community meetings.





Mission Statement:

To provide a safe place to live, work and visit through quality Law Enforcement practices delivered by dedicated professionals. We focus our efforts and resources to reduce crime, reduce the fear of crime, and enhance the quality of life for all who call Hardin home, and visitors alike.



Vision Statement:

We will strive to deliver the highest standard of police services to the public by working in partnership with the community, embracing diversity, building trust, and embodying transparency.



The City of Hardin participates in the National Incident Based Crime Reporting Service, as a way to help keep documentation of severe crime conditions nationally. Implemented to improve the overall quality of crime data collected by law enforcement, NIBRS captures details on each single crime incident—as well as on separate offenses within the same incident—including information on victims, known offenders, relationships between victims and offenders, arrestees, and property involved in crimes.



They further enhanced their request by indicating that some federal grants may require the data in order to compete for the grants. Our crime statistics are similar to several other areas around Montana.

When used to its full potential, NIBRS identifies, with precision, when and where crime takes place, what form it takes, and the characteristics of its victims and perpetrators. Armed with such information, law enforcement can better define the resources it needs to fight crime, as well as use those resources in the most efficient and effective manner. NIBRS Benefits:

- Provides greater specificity in reporting offenses. Not only does NIBRS look at all of the offenses within an incident, but it also looks at many more offenses than the traditional SRS does. NIBRS collects data for 52 offenses, plus 10 additional offenses for which only arrests are reported. SRS counts limited data for 10 offenses and 20 additional crimes for which only arrests are reported.
- Collects more detailed information, including incident date and time, whether reported offenses were attempted or completed, expanded victim types, relationships of victims to offenders and offenses, demographic details, location data, property descriptions, drug types and quantities, the offender's suspected use of drugs or alcohol, the involvement of gang activity, and whether a computer was used in the commission of the crime.
- Helps give context to specific crime problems such as drug/narcotics and sex offenses, as well as issues like animal cruelty, identity theft, and computer hacking.
- Provides greater analytic flexibility. Through NIBRS, data users can see many more facets of crime, as well as relationships and connections among these facets, than SRS provides.

Officers and civilian staff attended over 550 hours of training in 2022. These training hours will keep us in compliance with the Montana Police Officers Standards and Training and Criminal Justice Information Network (CJIS) requirements. Most of this training was required to meet officer standards in Montana. Again, this training keeps this department updated on current standards and methods for policing.



Our Department is in compliance with CJIS and is in the process of accepting all warrants that were at the Big Horn County Sheriff's Office and entered into our Data base.



Officers work a 12-hour shift, for days will begin at 0600 to 1800 hrs. Night shift will begin at 1800 to 0600 hrs. They work a 2, 3 schedule. There is always one officer on duty. We hired 2 officers that are not certified through Montana POST, they are in Field Training. One officer will begin their academy training in Helena at Montana POST January 9, 2023.

The City of Hardin does not have zone assignments, so one Officer will cover the entire City.



The City of Hardin geographics is as follows:

Total area of 2.57 square miles

Population: 3,788 (2019)

Males: 1,917 (50.6%)

Females: 1,871 (49.4%)

Median resident age: 27

Montana medium age 40.5

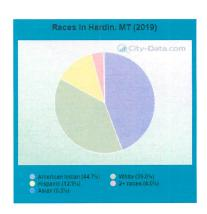
American Indian alone 44.7%

White alone 39.0%

Hispanic 12.9%

Two or more races 4.0%

Asian alone 0.3%





NIBRS TABLE OF CONTENTS

When reporting data to the FBI UCR Program via NIBRS, LEAs must also classify the offenses within an incident as Group A offenses or Group B offenses. Though some state and local RMSs require the same level of reporting for all offenses, NIBRS requires differing levels of detail in reporting Group A and Group B offenses. LEAs must report both incidents and arrests for Group A offenses, and they must report only arrests for Group B offenses. The Group A offenses are the more serious crimes such as Murder, Rape, Robbery, etc. Group B offenses tend to be minor in nature, such as Curfew/Loitering/Vagrancy Violations, Disorderly Conduct, Driving Under the Influence, etc.

In our report January – April 2022 logs were kept at the County and we have minimal records of calls for service

Page 1 Number of calls by officers

Page 2 - 4 Number of calls by category

Page 5 NIBRS monthly tracker

Page 6 NIBRS Arrest Trends Group A Offenses

Page 7 NIBRS Arrest Trends All Offenses

Page 8 – 10 NIBRS Comparison All Offenses

Page 11 – 12 NIBRS Density Report – Statewide

Page 13 NIBRS Offense Trend Group A Offenses

Page 14 NIBRS Offense Distribution All Time/Day

Page 15 NIBRS Offense Distribution All Day/Time

Page 16 – 17 NIBRS Offense Distribution All by Age
Chief of Police
Donald F. Babbin, Jr.



NIBRS TABLE OF CONTENTS

Page 18 NIBRS Arrest by Sex/Race

Page 19 NIBRS Arrest by Race/Age

Page 20 NIBRS Arrest by Race/Sex

Page 21 NIBRS Arrest by Sex/Armed with

Page 22-23 NIBRS Arrest by Incident / Race

The following pages in this annual report will consist of, City of Hardin statistics, graphs, and charts. This information will provide you with the latest information that was available to the City of Hardin police Department during the calendar year of 2022.

HARDIN POLICE	DZ	PO	LICE		PAF	~TV	1EN	DEPARTMENT ANNUAL REPO	Z Z	JAU	윤	:POF	RT 2022
OFFICER	JAN	FEB	MAR	APR	MAY	NOC	JUL	AUG	SEPT OCT		VON	DEC	
100	2	ъ	1	ь	2	4	0	<u> </u>	9	9	1	ъ	
101		34	10	6	52	27	31	90	133	115	62	116	
102	20			12	45	35	25	40	20	0	0	0	
103		0		19	84	58	44	54		88	92		
104				18	47	28	65		83	72	83		
105		0	0	0	0	48	45	142		235	134		
106		0	0	0	0	0	0	0	48	126	64	85	
107	0	0	0	0	0	0	0	0	0	0	0	13	
110	0	0	0	0	0	0	0	1	0	5	4	2	

+1.

I	
\overline{A}	
R	
Š	
P	
0	
\overline{C}	
П	
$\widetilde{\mathbb{H}}$	
ס	
\triangleright	
찟	
\leq	
П	
Z	
-	
D	
5	
7	
Z	
~	
—	
쓔	
P	
Ŏ.	
$\widetilde{\mathbb{R}}$	
~	
T 2022	
02	
7	
7	

		ן ן	<u>-</u>										7777
ITEM	JAN	FEB	MAR	APR	MAY JUN		בר	AUG SEPT	i	OCT	VON	DEC	
CALLS FOR SERVICE	101	95	21	38	219	285	378	508	507	527	381	471	
NIBRS REPORTABLE	25	21	2	6	∞	13	9	14	32	39	20	16	
ARRESTS								25	27	29	20	19	
CRIMINAL CITES	16	40	5	2	22	11	7	106	73	69	24	31	
PARKING CITES										77	42	25	
Sp Info				17	68	40	38	31	29	27	14	9	
Sp Events								:	2	ω	6		
Bus. Check								ь	6	4	5	5	
Res Check									2	ω	ш	ω	
Welfare Check				4	∞	22	21	24	26	15	26	36	
Investigation					23	12	13	6	4	ω			
Citz Assist								12	15	15	15	18	The state of the s
Drug Information								ъ	2	2			:
Eviction						ሥ							
Follow up							; :	9	25	19		11	
Info from Person								10	34	2	21	14	
Back up					Ь		Ь	Ь		28	ᆸ		
Off needs assist									2			9	
Other Agency Assist						2	4	7	13	24	10	_	
DUI							2	2	ь				
Report DUI								4				1	
Traffic Crash				↦	ь		ш	ω	2	3	2	ω	
Traffic Hazard									ш	3	2	2	
Delayed Accident												↦	
Hit and Run delay							1			ъ			
Juvenile Issue								ယ	22	16	24	9	
Traffic Stop								32	53	56	27	41	
Improper Park								12	4	65	51	29	
Improper Trailer park								5	4		w	2	

N

4	2		•		<u>ر</u>	
		د		P	2 1 4 3	1 4
	Ī		Ъ	1 6		
7 10		∞	8 13		13	13 24
					—	1
5		7			ω	3 6
10 51 29		52	52 39		39	39 37 28
—				Ь	-	1
	!		–	1 8		8 2
			ω	ω 1	H	H
				H	1	
				Ь	1 5	ъ
			ב	1	Þ	P
		:			-	<u> </u>
					P	1
					—	1
			ω	3 2		2 4
						1
1 5 4	•	\rightarrow	1 8		∞	8 11 6
P						
				–	1	
			Ь	1	1	
			1	1 2		2 1
			6	6 12		12
					1	
ь		2	2 3		ω	3
						12
			ъ	Ъ	1	1
			6	6 11	11 2	11
					2	
1 4		$\boldsymbol{\mu}$	Н	3		ω
—						
					1	1

Ú.

Prisoner Transpt			2	6	6	6	ω		2
Mental Health Txpt					<u> </u>				1
Warrant Svc		9	ב	11	19	24	13	7	29
Sick Person	ъ			Н	4	1	ъ		2
Med Emergency					ω	1	2	4	2
Crisis intervent				ш	2	1			
Attempt Suicide				Ь	ш			ם	:
Death								:	Ц
Fire		ь	ш	Ы	2	2	ь	ъ	:
Fire Emergency									1
Dir Patrol	1	20	13		7	15	∞	10	12
Parent interfere							ב		
Cust. Interfere									_
Narcotics		4							<u>ц</u>
Abduction			Н				ъ	ъ	
Court request					ш		ь	ы	
Court Order Violate			-			2			
Civil Service		ъ	2		∞	2	4		∞
City Code violate				4		2			
Civil Issue					ω		2	13	12
Repossesion				ь					
Courtesy Ride					ω	7	ω	4	4
Animal @ Large							ъ	2	1
Animal Bite					ь	ь	ъ		ъ
Animal Complaint					6	19	∞	6	15
Community Police			1		2	4	2	2	1

Agency Monthly Tracker: 2022

Printed On: 1/3/2023

Page 1 of 1

- Total Number of Group A and Group B Incidents

- No Incidents Submitted

- Low Submission of Incidents (<70% of Previous year's average

Agency	ORI	Jan	Feb	Mar	Apr	May	Jun	Jul	Aug	Sep	Oct	Nov	Dec	Total
HARDIN POLICE DEPARTMENT	MT0020400	25	21	. 2	6	8	13	9	14	32	39	20	20	209
Total		25	21	2	6	8	13	9	14	32	39	20	20	209

⁻ Total Number of Group A and Group B Incidents

Low Submission of Incidents (<70% of Previous year's average submissions.)

⁻ No Incidents Submitted

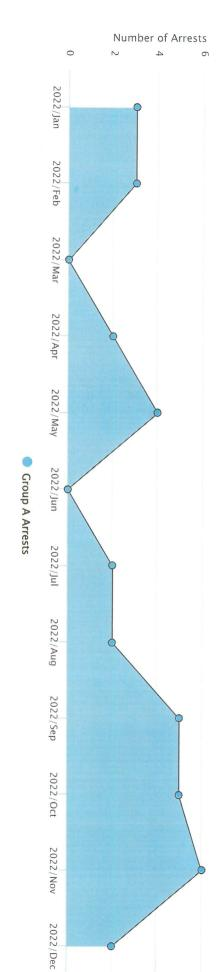
^{* -} NIBRS Zero Report

Agency: HARDIN POLICE DEPARTMENT

Offenses: Group A Offenses

CONTROL 40 CONTROL

00



Category	Group A Arrests
2022/Jan	w
2022/Feb	w
2022/Mar	0
2022/Apr	2
2022/May	4
2022/Jun	0
2022/Jul	2
2022/Aug	2
2022/Sep	5
2022/Oct	5
2022/Nov	6
2022/Dec	2
Total	3.4

Printed On: 01/03/2023 13:32 PM



Arrest Trends Report
Beginning Date: 01/01/2022 Ending Date: 12/31/2022

Number of Arrests 20 10 30 0 2022/Jan 2022/Feb 2022/Mar 2022/Apr 2022/May 2022/Jun All Arrests 2022/Jul 2022/Aug 2022/Sep 2022/Oct

2022/Nov

2022/Dec

Category	All Arrests
2022/Jan	9
2022/Feb	12
2022/Mar	
2022/Apr	w
2022/May	5
2022/Jun	4
2022/Jul	
2022/Aug	7
2022/Sep	20
2022/Oct	29
2022/Nov	19
2022/Dec	15
NO TO	130

Printed On: 01/03/2023 13:32 PM

Year to Date Comparison Report

Beginning Date: 01/01/2022

Ending Date: 12/31/2022

Printed On: 01/03/2023

Page 1 of 3

Analysis of Offense Clearance

Agency: HARDIN POLICE DEPARTMENT

Agency: Totals	Jan 2	Jan 2022 to Dec 2022	2	.	ast Year to Date	
Classification Of Offense	Reported	Cleared	Percent Cleared	Reported	Cleared	Percent Cleared
Animal Cruelty, Total	2		50.00%		A STATE OF STATE OF THE STATE O	The second to the design strategy of the second sec
Arson, Total	transplante destates in the second control of the second control o	and the second s				al the bill and an open open open open and a per to be
Assault Offenses, Total	37	19	51.35%	THE PROPERTY AND ADDRESS OF THE PROPERTY OF TH	en e	March Committee of the second
Aggravated Assault	15	6	40.00%			The state of the s
Intimidation	And an extension of the control of t	The second secon				and the constant of the second selections and the second selections are selected to the second selections and the second selections are selected to the second selections are selected to the selection of the sel
Simple Assault	22	13	59.09%			al
Bribery, Total		consequence of the consequence of the first of the second	1			The state of the s
Burglary/Breaking and Entering, Total	2	Management of the contract of	0.00%		the set of	All the second s
Counterfeiting/Forgery, Total		1000	0.00%		The state of the s	AND THE PERSON OF THE PERSON O
Destruction/Damage/Vandalism of Property, Total	16)	5	31.25%	American de la	Andrew St. Commercial commence of the commence	The sales of the s
Drug/Narcotic Offenses, Total	7	3	42.86%	A throw part of platform (a) and a throw a thr	edition of the constitution of the constitutio	Section 1
Drug Equipment Violations	ယ	2	66.67%			
Drug/Narcotic Violations	4		25.00%			The state of the s
Embezzlement, Total		A Section of the sect				el seu elle en est
Extortion/Blackmail, Total			1			to the control of the
Fraud Offenses, Total	And the second s	The second section of the second section of the second section of the second section s			The state of the s	Me of the control of
False Pretense/Swindle/Confidence Game		10 mm				the section appearance and exploration and explorations and the section and th
Credit Card/Automatic Teller Machine Fraud		Complete and the comple	1	To change and the state of the	AMERICAN COMPANY AND AN EXPENSE OF THE PROPERTY OF THE PROPERT	
Welfare Fraud	A CONTRACTOR OF THE CONTRACTOR	The second secon				
Wire Fraud						
Hacking/Computer Invasion						

Year to Date Comparison Report

Beginning Date: 01/01/2022

Ending Date: 12/31/2022

Printed On: 01/03/2023

Page 2 of 3

Agency: Totals	Jan 2	Jan 2022 to Dec 2022	2	Le	Last Year to Date	
Classification Of Offense	Reported	Cleared	Percent Cleared	Reported	Cleared	Percent Cleared
Identity Theft						
Impersonation						description in the control of the co
Gambling Offenses, Total	eneralemente (). Aussi elemente en et annique tentra est de trou en traj ción de que en ante (), provincia est	unidebilities est bisker status street and member street status (september 1990)		од вереда вой в жефен преволога и поверсутвер и подара вой вой устанува вой вой устанува вой вереде вой вой ве		Total community between an expension of the commission and an analysis of the commission and an artist of the commission and an artist of the commission and an artist of the commission and artist of the commission and a
Betting/Wagering	davis ili nesi Sira spisavis idvis pempi iya sisteppa ana inapana sabasa sabasa sa inapana sabasa sa inapana s			(BEANA) (Benesis refer successory a policia (associate) mentrolitation en successor to associate	Appears to present construction and conserve statement experience of the executions.	SETTEMA A MATERIAL MA
Operating/Promoting/Assisting Gambling		en de la companya de			And the second and th	AND THE PROPERTY OF THE PROPER
Sports Tampering	emplos est ©ollangenes spolingenies stockering (some personal est personal est considerate est personal est pe		Accessing and an accessing to the control of the co			Certament (etchor) and control (control of control of the distribution)
Gambling Equipment Violations	жател (тателентелен таментерине) е се поможение веропение на Самение веропение на Самение на Самение вер	Auditores de seguinta de la constante de la co		фейт Ансентра, (поска повательного регоса в праводений повательного выпоса в повательного выпоса в повательного	CHARLES AND THE CONTRACT OF T	inemadia/pyvapieto-sastennosia/erona, n ja denjiš erojeno kap je opisobaje
Homicide Offenses, Total	perioden averts conselence interpretentative and accordance of secure constitution and appropriate secure and accordance and a	The second control of	And the second s		Operation and the Principle and Estate and E	
Murder and Nonnegligent Manslaughter	econcessate (https://www.neseseseseseseseseseseseseseseseseseses	THE ART THE ART AND A THE ART			emposative destriagourement accomplicated a proprietor escalare integral CETE of each pro-	egi (() vidalej septe elitikas etu seni i spekula koju se etu popi i citare
Negligent Manslaughter	en alle colore de la color			честам междага (дат эта прадага праста газа газа тереберген да дата межда на предестава постава постава постав	All property constitutions and property constitutions are property constitutions and property constitutions are property constitutions and constitutions are property constitutions are property constitutions and constitu	
Human Trafficking, Total	Company on the State of the Sta					
Human Trafficking, Commercial Sex Acts				варот поттупу на при верхительной поттупу на при верхительной верхительной верхительной верхительной верхитель	The second control of	AND THE PROPERTY OF THE PROPER
Human Trafficking, Involuntary Servitude	A STATE OF THE STA	Completing and an experience on their 1900s or cities was to be consisted that it may be completed and in an experience of the completing and the	Conference on the Conference of the Conference o	на доставля для анти заходя выполняний надагательной доставлений поделенняй положей положей выполнений выполн	And the second s	Control between the control and control an
Kidnapping/Abduction, Total	онных в дали — Онициналивання кум меження дельня дельня дельня дельня дельня дельня дельня дельня дельня дельн		0.00%		Annual Control of the	COMPANY CONTRACTOR OF THE CONTRACTOR OF CONT
Larceny/Theft Offenses, Total	30		36.67%			
Motor Vehicle Theft, Total	12	A STATE OF THE STA	8.33%		Contraction of the contraction o	And the second s
Pornography/Obscene Material, Total			1		SOSS sizes & Manager	
Prostitution Offenses, Total			I		A STATE CONTRACTOR OF THE CONT	
Assisting or Promoting Prostitution	AND THE PROPERTY OF THE PROPER		And the second s	A, de seramente en en entre entre entre entre entre entre	The second secon	
Prostitution			And the second s			And the second s
Purchasing Prostitution	андары (II) Опрів поченні піснення надареження вый зыва дальні така на актейна попіснана		ACT TO A COLUMN A TO THE ACT OF T	properties again were a fair to the control of the second of the control of the c	And the second control of the second control	
Robbery, Total			0.00%	en gerinden damit (ode segreta en	The second of the second secon	And the state of t
Sex Offenses, Total	onesalau o menanjunimo manjunimo man		0.00%	МОЛІТАЦИЙ вединя КАДІНІНІКАЛЬКАЛЬКАЛЬКАЛЬКАЛЬКАЛЬКАЛЬКАЛЬКАЛЬКАЛЬ	entripita i inique entripita que entre	
Fondling	2		0.00%			

Year to Date Comparison Report

Beginning Date: 01/01/2022

Ending Date: 12/31/2022

Printed On: 01/03/2023

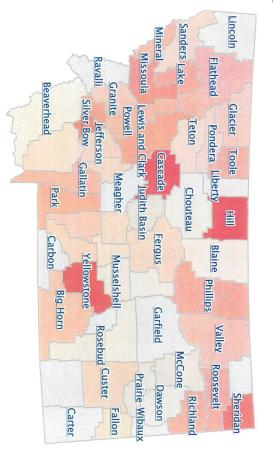
Page 3 of 3

Agency: Totals	Jan 2	Jan 2022 to Dec 2022	2	La	Last Year to Date	
Classification Of Offense	Reported	Cleared	Percent Cleared	Reported	Cleared	Percent Cleared
Rape			t			
Sexual Assault with an Object			-			
Sodomy			-			
Sex Offenses, Non-Forcible, Total						
Statutory Rape			1			
Incest			1			
Stolen Property Offenses, Total			0.00%			
Weapons Law Violations, Total		_	100.00%			
Group A Offense, Total	115	41	35.65%			
Crimes Against Person, Total	40	19	47.50%			
Crimes Against Property, Total	65	17	26.15%			
Crimes Against Society, Total	10	5	50.00%			

NIBRS Offense Density Report Year: 2022



Offense: Group A Offenses



+

County	Rate per 100,000
Beaverhead	958.2
Big Horn	2854.15
Blaine	1072.07
Broadwater	2229.95
Carbon	0
Carter	0
Cascade	7840.16
Chouteau	728.5
Custer	1991.93
Daniels	0
Dawson	674.65
Deer Lodge	5402.45
Fallon	1334.27
Fergus	1842.77
Flathead	3388.74
Gallatin	3726.24
Garfield	157.6
Glacier	2532.38
Golden Valley	1346.39
Granite	2600.82
Hill	7688.13
Jefferson	2414.52

Junio Basin	449.1
Lake	4840.97
Lewis and Clark	4982.35
Liberty	768.9
Lincoln	144.59
Madison	1409.58
McCone	421.94
Meagher	0
Mineral	3659.36
Missoula	5688.05
Musselshell	838.35
Park	4522.67
Petroleum	819.67
Phillips	4426.35
Pondera	2102.76
Powder River	178.57
Powell	3352.2
Prairie	561.8
Ravalli	137.67
Richland	4025.19
Roosevelt	4038.22
Rosebud	694.83
Sanders	1930.79
Sheridan	6586.1
Silver Bow	6313.45
Stillwater	2313.86
Sweet Grass	2686.88
Teton	1686.12
Toole	4356.18
Treasure	0
Valley	2657.14
Wheatland	1832.71
Wibaux	0
Yellowstone	8086.74

Printed On: 01/03/2023 12:55 PM

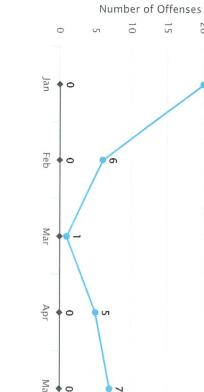
8086.74	-	lowstone
0		эаих
1832.71		catland
2657.14		ley
0		asure
4356.18		ole
1686.12		on
2686.88	1	eet Grass
2313.86		lwater
6313.45		er Bow
6586.1		ridan
1930.79		iders
694.83	: :	sebud
4038.22		oscvelt
4025.19		hland
137.67		valli
561.8	-	irie
3352.2	<u></u>	well .
178.57	- -	wder River
2102.76	; ; ;	ıdera
4426.35		llips
819.67	-	rolcum
4522.67		*
838.35		sselshell
5668.05		ssoula
3659.36		neral
0	- -	agher
421.94		Cone
1409.58		dison
144.59		coln
768.9		erly
4982.35		wis and Clark
4840.97		6
449.1		lith Basin

Printed On: 01/03/2023 12:55 PM

Offense Trends Comparison Report Years: 2022 - 2023



20



- 2022 → 2023



17 17 Nov 0

Dec

Printed On: 01/03/2023 12:13 PM

© STATE OF Montana

Sep Oct Aug Jun May Apr

17 17

0 0 0

Jan Feb Mar

Month

2022

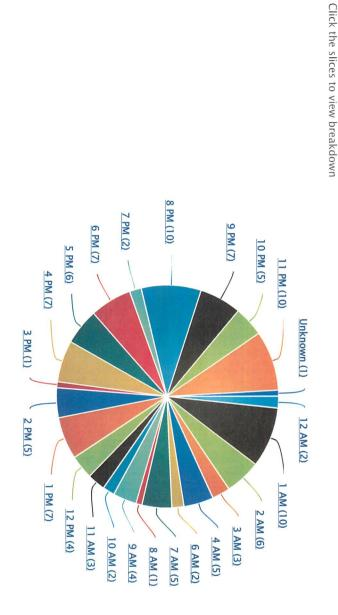
2023



Offense Distribution Breakdown Report
Beginning Date: 01/01/2022 Ending Date: 12/31/2022

Time of Day by Day of Week

Agency: HARDIN POLICE DEPARTMENT Offense: All



*Counts based on Time of Day or Day of Week may not match counts based solely on the number of offenses or number of victims.

4 AM 5 AM 6 AM

7 AM 8 AM 1 AM

12 AM

Time of Day

Count

2 AM 3 AM

	-	
11 AM	-	TO THE RESERVE THE
12 PM		
1 PM		
2 PM		
3 PM		
4 PM		
5 PM		
6 PM		
7 PM		
8 PM		
9 PM		
10 PM		
11 PM		
Unknown		
Total		115

Printed On: 01/03/2023 13:39 PM

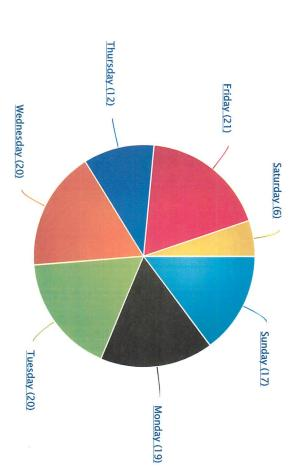


Offense Distribution Breakdown Report Beginning Date: 01/01/2022 Ending Date: 12/31/2022

Day of Week by Time of Day

Agency: HARDIN POLICE DEPARTMENT Offense: All

Click the slices to view breakdown



*Counts based on Day of Week or Time of Day may not match counts based solely on the number of offenses or number of victims.

Printed On: 01/03/2023 13:39 PM

Friday

Saturday

Thursday

19 20 20 12 21

Tuesday Wednesday

Total

Monday

Day of Week

Count

Offense Distribution Report

Printed On: 01/03/2023

Page 1 of 2

Offender Age

Ending Date: 12/31/2022

Agency: HARDIN POLICE DEPARTMENT

Beginning Date: 01/01/2022

offense: All

Offense	Juvenile	Adult	Unknown	Total
100 - Kidnapping/Abduction		1	1	1
11D - Fondling	A STATE OF THE PARTY OF T	1	Made Market	1
120 - Robbery	and a collection may be do not receive and a constraint of the collection and a collection and a constraint of the collection and a collection and a constraint of the collection and a collectio	2	1	3
13A - Aggravated Assault	2	10	entre La desdeutente en um um monare sus autorios de productions, que Se	12
13B - Simple Assault		21	AND CAME OF THE CONTRACT OF TH	21
220 - Burglary/Breaking and Entering	1	TO THE THE PROPERTY OF THE PRO	1	2
23C - Shoplifting		15	1	16
23D - Theft From Building		4	6	10
23F - Theft From Motor Vehicle		1	1	2
23H - All Other Larceny	the state of the s	1	3	4
240 - Motor Vehicle Theft	1	12	6	19
250 - Counterfeiting/Forgery	TO THE COMMENT OF THE COMMENT AND ADMINISTRATION OF THE COMMENT OF		1	1
280 - Stolen Property Offenses			1	1
290 - Destruction/Damage/Van dalism of Property	2	6	9	17
35A - Drug/Narcotic Violations	1	3	Per Albania de la companya del companya de la companya del companya de la companya del la companya de la compan	4
35B - Drug Equipment Violations	2	1	\$*************************************	3
520 - Weapons Law Violations	1			1
720 - Animal Cruelty		2		2
Total	10	80	30	120

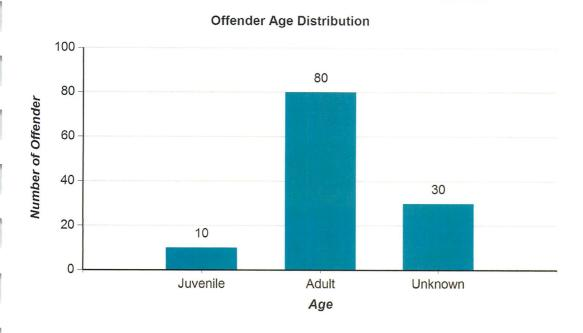
Offense Distribution Report

Printed On: 01/03/2023

Page 2 of 2

Beginning Date: 01/01/2022

Ending Date: 12/31/2022



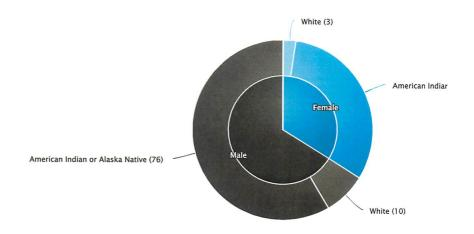


Arrest Distribution Breakdown Report Beginning Date: 01/01/2022 Ending Date: 12/31/2022

Arrestee Sex by Arrestee Race

Agency: HARDIN POLICE DEPARTMENT

Offense: All



*Counts based on Arrestee Sex or Arrestee Race may not match counts based solely on the number of offenses or number of victims

Arrestee Sex	Count	
Female	44	White
Male	86	Ameri
Total	130	Total

 Arrestee Race
 Count

 White
 13

 American Indian or Alaska Native
 117

 Total
 130

Printed On: 01/03/2023 16:02 PM



Agency: HARDIN POLICE DEPARTMENT

Offense: All

Arrestee Race	Count	
White	13	Ad
American Indian or Alaska Native	117	Juv
Total	130	To

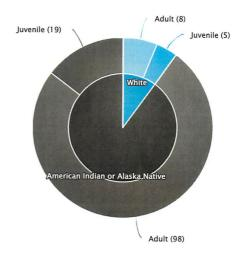
Arrestee Age	Count
Adult	106
Juvenile	24
Total	130

Printed On: 01/03/2023 16:03 PM

© STATE OF Montana

Arrest Distribution Breakdown Report Beginning Date: 01/01/2022 Ending Date: 12/31/2022

Arrestee Race by Arrestee Age



*Counts based on Arrestee Race or Arrestee Age may not match counts based solely on the number of offenses or number of victims



Agency: HARDIN POLICE DEPARTMENT

Offense: All

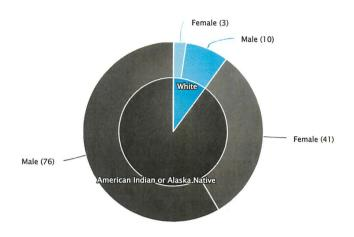
Arrestee Race	Count	Arrestee Sex	Count
White	13	Female	44
American Indian or Alaska Native	117	Male	80
Total	130	Total	131

Printed On: 01/03/2023 16:03 PM

© STATE OF Montana

Arrest Distribution Breakdown Report Beginning Date: 01/01/2022 Ending Date: 12/31/2022

Arrestee Race by Arrestee Sex



*Counts based on Arrestee Race or Arrestee Sex may not match counts based solely on the number of offenses or number of victims

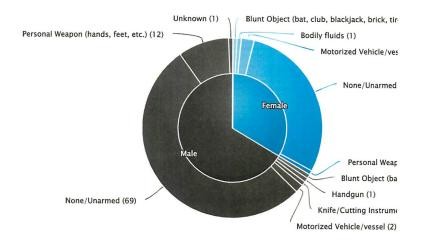


Arrest Distribution Breakdown Report
Beginning Date: 01/01/2022 Ending Date: 12/31/2022

Arrestee Sex by Arrestee Armed With

Agency: HARDIN POLICE DEPARTMENT

Offense: All



*Counts based on Arrestee Sex or Arrestee Armed With may not match counts based solely on the number of offenses or number of victims

Arrestee Sex	Count	Arrestee Armed With	Count
Female	44	Blunt Object	2
Male	87	Bodily fluids	1
Total	131	Motorized Vehicle/vessel	5
		None/Unarmed	107
		Personal Weapon	13
		Handgun	1
		Knife/Cutting Instrument	1
		Unknown	1
		Total	131

Printed On: 01/03/2023 16:04 PM

Arrest Distribution Report

Beginning Date: 01/01/2022

Ending Date: 12/31/2022

Page 1 of 3

Printed On: 01/03/2023

Arrestee Race

Agency: HARDIN POLICE DEPARTMENT

Offense: All

Arrest Distribution Report

Beginning Date: 01/01/2022

Ending Date: 12/31/2022

Printed On: 01/03/2023

Page 2 of 3

130	117	13	Total
47	43	4	90Z - All Other Offenses
24	22	2	90J - Trespass of Real Property
6	را ن		90G - Liquor Law Violations
မ	2	_	90F - Family Offenses, Nonviolent
7	6		90D - Driving Under the Influence
9	9		90C - Disorderly Conduct
			720 - Animal Cruelty
_	_		520 - Weapons Law Violations
ယ	2		35B - Drug Equipment Violations
ω		2	290 - Destruction/Damage/Vandalis m of Property
2	2		240 - Motor Vehicle Theft
_			23F - Theft From Motor Vehicle
မ	သ		23D - Theft From Building
6	6		23C - Shoplifting
- Anna Anna Anna Anna Anna Anna Anna Ann			13C - Intimidation
8	7		13B - Simple Assault
5	5		13A - Aggravated Assault
Total	American Indian or Alaska Native	White	Offense

Printed On: 01/25/2023

Offense Distribution Report

Beginning Date: 01/01/2022

Ending Date: 12/31/2022

Page 1 of 1

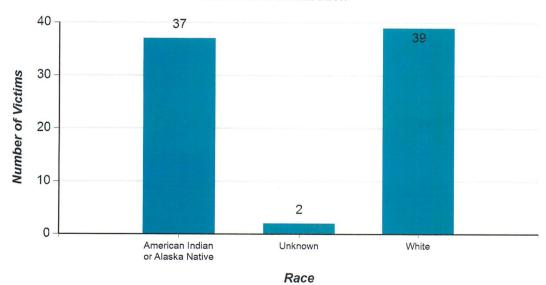
Victim Race

Agency: HARDIN POLICE DEPARTMENT

Offense: Group A Offenses

Offense	White	American Indian or Alaska Native	Unknown	Total
100 - Kidnapping/Abduction		1		1
11D - Fondling	2			2
120 - Robbery	1	2		3
13A - Aggravated Assault	10	6		16
13B - Simple Assault	6	16		22
220 - Burglary/Breaking and Entering	1		1	2
23D - Theft From Building	1	2		3
23F - Theft From Motor Vehicle	1			1
23H - All Other Larceny	1	1		2
240 - Motor Vehicle Theft	8	4	1	13
280 - Stolen Property Offenses	1			1
290 - Destruction/Damage/Van dalism of Property	6	5		11
35A - Drug/Narcotic Violations	1			1
Total	39	37	2	78

Victim Race Distribution



Printed On: 01/25/2023

Beginning Date: 01/01/2022 Ending Date: 12/31/2022

Page 1 of 2

Offender Race

Agency: HARDIN POLICE DEPARTMENT

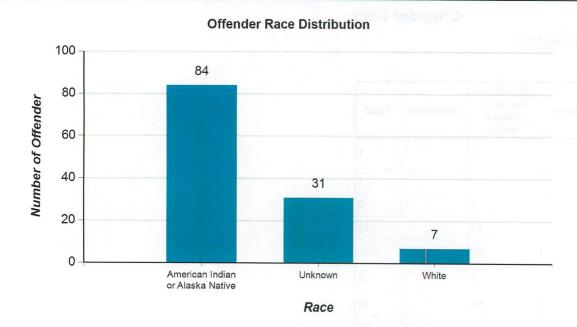
Offense: Group A Offenses

Offense	White	American Indian or Alaska Native	Unknown	Total
100 - Kidnapping/Abduction		1	Mar (March 1980) of the control of t	1
11D - Fondling	1		B	1
120 - Robbery		2	1	3
13A - Aggravated Assault	The second of th	13		13
13B - Simple Assault	1	20	we were an and the second seco	21
220 - Burglary/Breaking and Entering	ana an' ao amin' ao a	1	1	2
23C - Shoplifting	1	14	1	16
23D - Theft From Building		4	6	10
23F - Theft From Motor Vehicle		1	1	2
23H - All Other Larceny		1	3	4
240 - Motor Vehicle Theft	- The second	12	7	19
250 - Counterfeiting/Forgery			1	1
280 - Stolen Property Offenses			1	1
290 - Destruction/Damage/Van dalism of Property	2	7	9	18
35A - Drug/Narcotic Violations	1	3		4
35B - Drug Equipment Violations		3		3
520 - Weapons Law Violations		1		1
720 - Animal Cruelty	1	1		2
Total	7	84	31	122

Printed On: 01/25/2023

Page 2 of 2

Beginning Date: 01/01/2022 Ending Date: 12/31/2022



Printed On: 01/25/2023

Beginning Date: 01/01/2022 Ending Date: 12/31/2022

Page 1 of 1

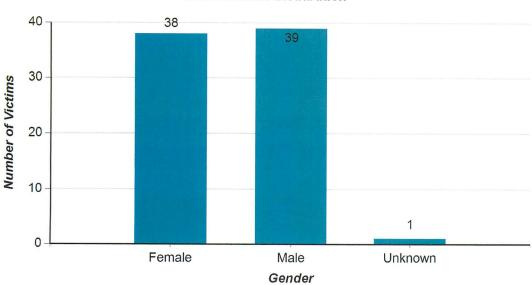
Victim Gender

Agency: HARDIN POLICE DEPARTMENT

Offense: Group A Offenses

Offense	Female	Male	Unknown	Total
100 - Kidnapping/Abduction	1			1
11D - Fondling		2		2
120 - Robbery	2	1		3
13A - Aggravated Assault	5	11		16
13B - Simple Assault	11	11		22
220 - Burglary/Breaking and Entering		1	1	2
23D - Theft From Building	1	2		3
23F - Theft From Motor Vehicle	1			1
23H - All Other Larceny		2		2
240 - Motor Vehicle Theft	10	3		13
280 - Stolen Property Offenses		1		1
290 - Destruction/Damage/Van dalism of Property	7	4		11
35A - Drug/Narcotic Violations		1		1
Total	38	39	1	78

Victim Gender Distribution



Printed On: 01/25/2023

Page 1 of 1

Beginning Date: 01/01/2023

Ending Date: 01/24/2023

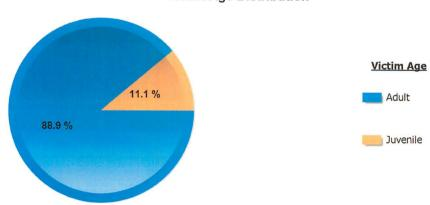
Victim Age

Agency: HARDIN POLICE DEPARTMENT

Offense: Group A Offenses

Offense	Juvenile	Adult	Total
13A - Aggravated Assault	1	2	3
13B - Simple Assault		2	2
220 - Burglary/Breaking and Entering		1	1
23D - Theft From Building		1	1
23F - Theft From Motor Vehicle		1	1
290 - Destruction/Damage/Van dalism of Property		1	1
Total	1	8	9

Victim Age Distribution



Printed On: 01/25/2023

Page 1 of 1

Beginning Date: 01/01/2023

Ending Date: 01/24/2023

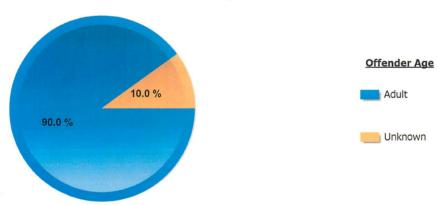
Offender Age

Agency: HARDIN POLICE DEPARTMENT

Offense: Group A Offenses

Offense	Adult	Unknown	Total
13A - Aggravated Assault	2		2
13B - Simple Assault	2		2
220 - Burglary/Breaking and Entering	2		2
23D - Theft From Building	1	1	2
23F - Theft From Motor Vehicle	1		1
290 - Destruction/Damage/Van dalism of Property	1		1
Total	9	1	10

Offender Age Distribution





COMPLAINTS

The Hardin Police Department takes all complaints seriously, regarding the service provided by the Department and the conduct of its members.

The Hardin Police Department will accept and address all complaints of misconduct in accordance with policy and applicable federal, state and local law and municipal and county rules and the requirements of any collective bargaining agreements and City of Hardin Personnel policy.

Personnel complaints include any allegations of misconduct or improper job performance, and, if true, they would constitute a violation of department policy and or federal, state or local law, policy or rule. Personnel complaints may be generated internally or by the public.

Inquiries about conduct or performance that, if true, and do not violate department policy or federal, state or local law, policy or rule may be handled informally by a supervisor and shall not be considered a personnel complaint. Such inquiries generally include clarification regarding policy, procedures or the response to specific incidents by the Department.

COMPLAINT CLASSIFICATIONS

Personnel complaints shall be classified in one of the following categories:

Informal - A matter in which the Senior Officer is satisfied that appropriate action has been taken by a supervisor of rank greater than the accused member.

Formal - A matter in which a supervisor determines that further action is warranted. Such complaints may be investigated by a supervisor of rank greater than the accused member or referred to the Chief of Police, depending on the seriousness and complexity of the investigation.

Incomplete - A matter in which the complaining party either refuses to cooperate or becomes unavailable after diligent follow-up investigation. At the discretion of the assigned supervisor or the Chief of Police, such matters may be further investigated depending on the seriousness of the complaint and the availability of sufficient information.

Chief of Police Donald F. Babbin, Jr.



COMPLAINTS

The following applies to the source of complaints:

- a. Individuals from the public may make complaints in any form, including in writing, by email, in person or by telephone.
- b. Any department member becoming aware of alleged misconduct shall immediately notify a supervisor.
- c. Supervisors shall initiate a complaint based upon observed misconduct or receipt from any source alleging misconduct that, if true, could result in disciplinary action.
- d. Anonymous and third-party complaints should be accepted and investigated to the extent that sufficient information is provided.
- e. Tort claims and lawsuits may generate a personnel complaint.

COMPLAINT FORMS

Personnel complaint forms will be maintained in a clearly visible location in the front lobby of the public area of the police facility and be accessible through the department website. Forms may also be available at other City facilities.

ACCEPTANCE

All complaints will be courteously accepted by any department member and promptly given to the appropriate supervisor. Although written complaints are preferred, a complaint may also be filed orally, either in person or by telephone. Such complaints will be directed to a supervisor. If a supervisor is not immediately available to take an oral complaint, the receiving member shall obtain contact information sufficient for the supervisor to contact the complainant. The supervisor, upon contact with the complainant, shall complete and submit a complaint form as appropriate.

Although not required, complainants should be encouraged to file complaints in person so that proper identification, signatures, photographs or physical evidence may be obtained as necessary.

Chief of Police Donald F. Babbin, Jr.



COMPLAINTS

DISPOSITIONS

Each personnel complaint shall be classified with one of the following dispositions:

Unfounded - When the investigation discloses that the alleged acts did not occur or did not involve department members. Complaints that are determined to be frivolous will fall within the classification of unfounded.

Exonerated - When the investigation discloses that the alleged act occurred but that the act was justified, lawful and/or proper.

Not sustained - When the investigation discloses that there is insufficient evidence to sustain the complaint or fully exonerate the member.

Sustained - When the investigation discloses sufficient evidence to establish that the act occurred and that it constituted misconduct.

If an investigation discloses misconduct or improper job performance that was not alleged in the original complaint, the investigator shall take appropriate action with regard to any additional allegations.

The Hardin Police Department received a total of 4 complaints for 2022. All complaints were investigated and resulted in 1, Exonerated 1, Unfounded, 2, Not Sustained.



ANIMAL CONTROL

The City of Hardin Police department began taking calls for Animal control in the month of August 2022 as a result of the Animal control officer position being vacant. This position is now under the Police Department. The statistics are from officers responding to 54 calls.

	JAN	FEB	MAR	APR	MAY	JUN	JUL	AUG	SEPT	OCT	NOV	DEC	TOTAL
Animal @ Large										1	2	1	4
Animal Bite								1	1	1		1	4
Animal Complaint								6	19	8	6	15	54



The Hardin Police Department, working with Animal Care Center Hardin, 44493 Old US HWY 87, has detained numerous animals.

Chief of Police Donald F. Babbin, Jr.



USE OF FORCE

The use of force by the Hardin Police Department law enforcement personnel is a matter of critical concern, both to the public and to the law enforcement community. Officers are involved on a daily basis in numerous and varied interactions and, when warranted, may use reasonable force in carrying out their duties.

Officers must have an understanding of, and true appreciation for, their authority and limitations. This is especially true with respect to overcoming resistance while engaged in the performance of law enforcement duties.

The Hardin Police Department recognizes and respects the value of all human life and dignity without prejudice to anyone. Vesting officers with the authority to use reasonable force and to protect the public welfare requires monitoring, evaluation, and a careful balancing of all interests. An officer may use reasonable force to arrest a person (§ 46-6-104, MCA).

In addition, the reasonableness of a particular use of force must be judged from the perspective of a reasonable officer on the scene, rather than with the 20/20 vision of hindsight. The question is whether the officers' actions are 'objectively reasonable' in light of the facts and circumstances confronting them in the moment.

Any officer present and observing another law enforcement officer or a member using force that is clearly beyond that which is objectively reasonable under the circumstances shall, when in a position to do so, intercede to prevent the use of unreasonable force.



USE OF FORCE

Any officer who observes another law enforcement officer or a member use force that is potentially beyond that which is objectively reasonable under the circumstances should report these observations to a Senior Officer as soon as feasible.

When observing or reporting force used by a law enforcement officer, each officer should take into account the totality of the circumstances and the possibility that other law enforcement officers may have additional information regarding the threat posed by the subject.

During the 2022 year, Officers used 'objectively reasonable' force on 4 separate calls for service. This would include Display of TASER, Firearm, deployment of Oleoresin Capsicum (OC), deployment of TASER, and Baton.



VEHICLE PURSUITS

Vehicle pursuits can pose a significant risk to officers, the general public and the occupants of the pursued vehicle. However, pursuing dangerous offenders is sometimes a necessary function of law enforcement that serves to protect victims and the community. It is the policy of the Hardin Police department to weigh the importance of apprehending suspects who unlawfully flee from law enforcement against the risks associated with vehicle pursuits.

Officers are authorized to initiate a pursuit when it is reasonable to believe that a suspect, who has been given an appropriate signal to stop by a law enforcement officer, is attempting to evade arrest or detention by fleeing in a vehicle.

Vehicle pursuits shall only be conducted using authorized police department emergency vehicles that are equipped with and displaying emergency lighting or sirens as required by law. Whenever practicable, during an emergency call response the officer should continuously operate emergency lighting equipment and sound the siren (§ 61-9-402, MCA).

Chief of Police Donald F. Babbin, Jr.



VEHICLE PURSUITS

Officers shall drive with due regard for the safety of all persons and property. However, officers may, when in pursuit of a suspect and provided there is no unreasonable risk to persons and property (§ 61-8-107, MCA):



The Hardin Police Department imitated 11 vehicle pursuits during the 2022 year. 3 of the pursuits led to 3 Suspects that were apprehended, 4 pursuits were terminated, 4 suspects fled on foot and not apprehended. No Officers, suspects and or citizens were injured in these pursuits. After each Vehicle Pursuit, the officer will complete an "Pursuit After Action Supervisor Report." One patrol vehicle was damaged resulting in an exhaust leak, one patrol vehicle received flat tires from STOP Sticks that were deployed by Montana Highway Patrol.



VEHICLE PURSUITS

The Hardin Police Department purchased 4 Stop Sticks "Stop Stick® is the world's leading tire-deflation device used by law enforcement to safely and quickly end high-speed automotive pursuits. More than 400,000 police vehicles are equipped with Stop Stick® devices which are proven to deflate tires on any vehicle from small cars to commercial tractor-trailers. For over 25 years, law enforcement officers have successfully ended hundreds of thousands (with nearly over 40,000 documented) vehicle pursuits in all 50 states and abroad using Stop Stick® devices."





WARRANT STATISTICS

	JAN	FEB	MAR	APR	MAY	JUN	JUL	AUG	SEPT	OCT	NOV	DEC	TOTAL
City warrants issued							36	49	29	45	17	13	189
City warrants arrest							7	14	25	13	7	29	66
Male							21	25	20	26	14	10	116
Female							15	24	9	19	3	3	73
Juv							0	1	0	0	2	0	3
White							1	3	0	2	4	2	12
American Indian							33	44	26	41	3	9	156
Other							1	2	3	2	4	0	12





SPEED SIGN

The City of Hardin Police Department purchased two Speed Signs.

The EVOLIS Radar Speed Sign is an effective and affordable trafficcalming device perfect for a variety of traffic situations and settings.

Both radar signs have traffic data collection that can report average speed, maximum speed and vehicle count.

The following pages are from the speed sign traffic data collection system. The first few pages are from data on Third St time period from 11/22/2022 at 11:30 am to 1/25/2023 1:30 pm a total of 61,809 incoming vehicles.

The sign on N. Center Ave. time period started on 11/20/2022 12:00 am to 1/25/2023 4:00 pm and had a total 80,181 incoming vehicles.

Chief of Police Donald F. Babbin, Jr.

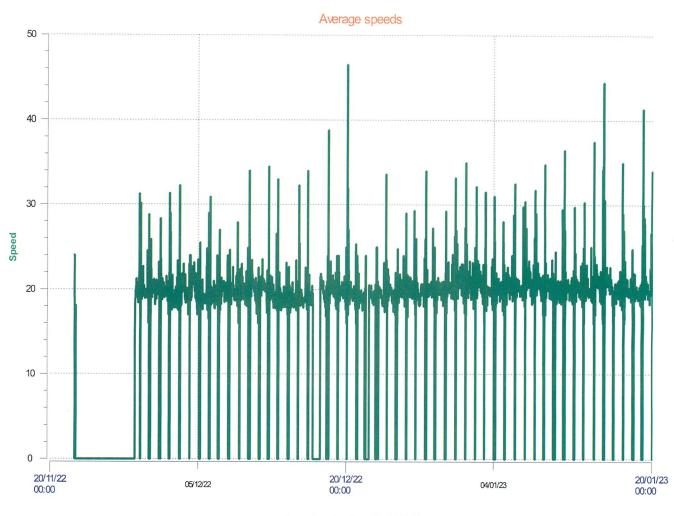
ÉlanCité



DÉTECTER • INFORMER • SÉCURISER

Start date: End date: Tuesday, November 22, 2022 11:30 AM Wednesday, January 25, 2023 1:30 PM

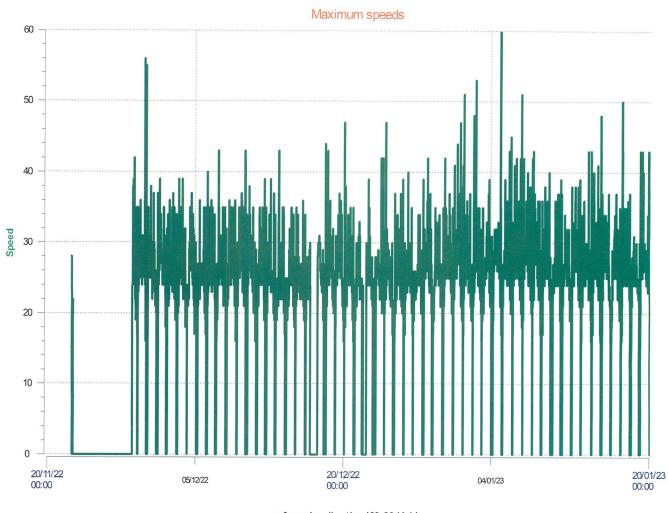
Location:



Incoming direction (20.05 Mph)

Start date: End date: Tuesday, November 22, 2022 11:30 AM Wednesday, January 25, 2023 1:30 PM

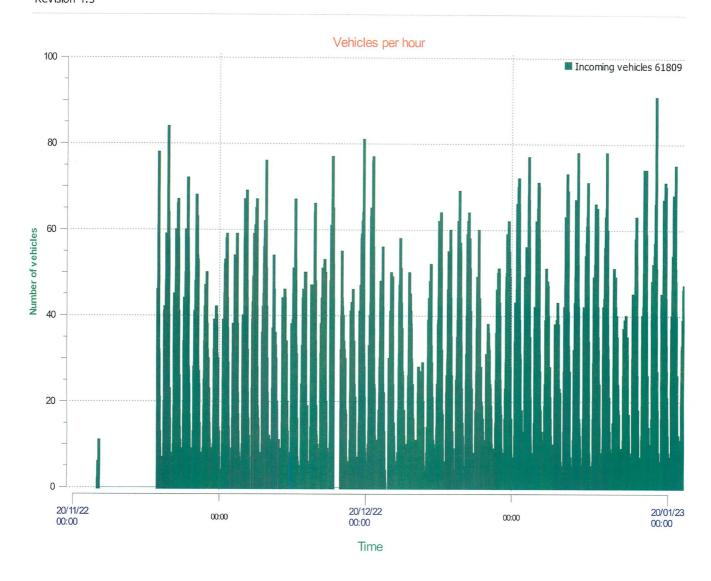
Location:



- Incoming direction (60.00 Mph)

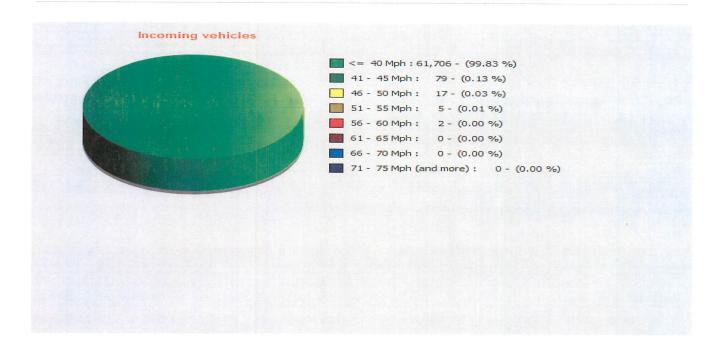
Start date: End date: Tuesday, November 22, 2022 11:30 AM Wednesday, January 25, 2023 1:30 PM

Location:



Tuesday, November 22, 2022 11:30 AM Wednesday, January 25, 2023 1:30 PM

Location:

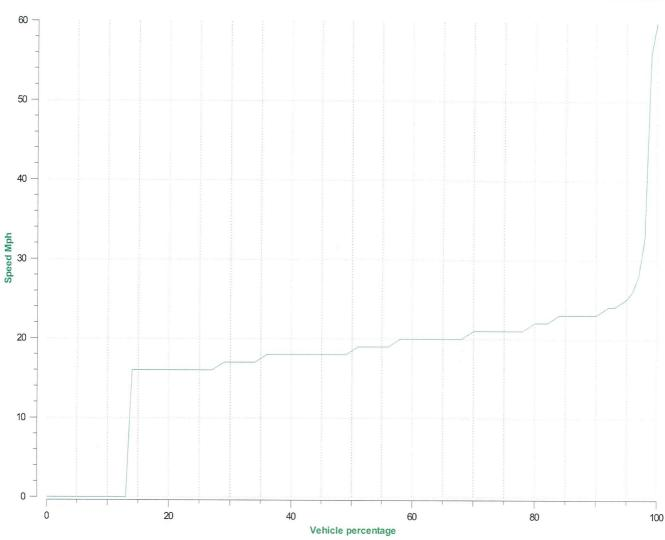


Tuesday, November 22, 2022 11:30 AM Wednesday, January 25, 2023 1:30 PM

Location:

Tuesday, November 22, 2022 11:30 AM Wednesday, January 25, 2023 1:30 PM

Location:



Speed percentiles (incoming)

V30: 17.00Mph **V50:** 18.00Mph **V85:** 23.00Mph

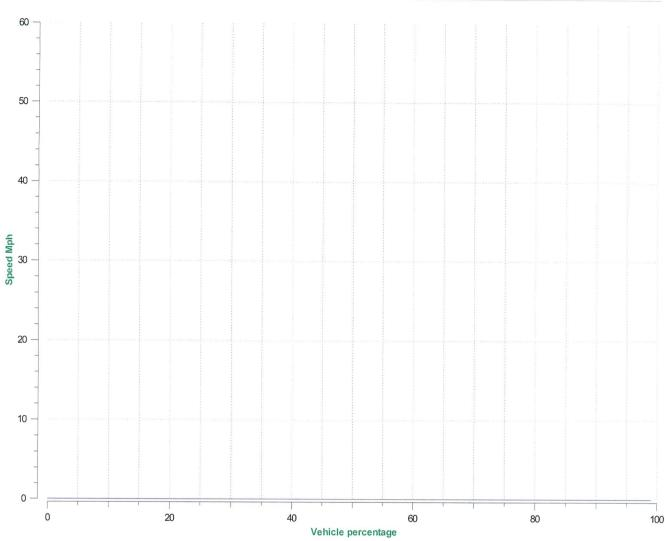
Start date:

Tuesday, November 22, 2022 11:30 AM

End date:

Wednesday, January 25, 2023 1:30 PM

Location:



Speed percentile(outgoing)

V30: 0.00Mph **V50:** 0.00Mph **V85:** 0.00Mph

Start date:


Tuesday, November 22, 2022 11:30 AM

End date:

Wednesday, January 25, 2023 1:30 PM

Location:

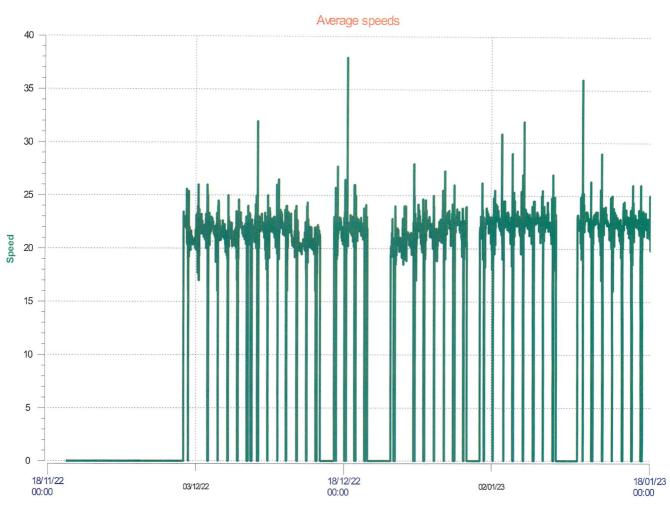
ÉlanCité



DÉTECTER • INFORMER • SÉCURISER

Start date: End date: Sunday, November 20, 2022 12:00 AM Wednesday, January 25, 2023 4:00 PM

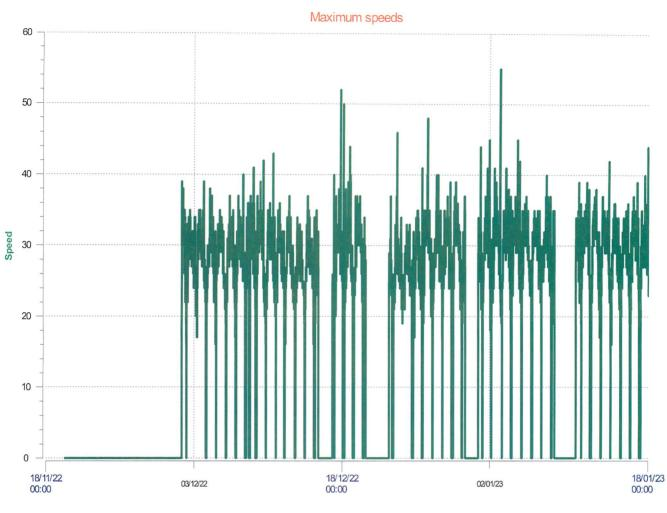
Location:



Incoming direction (22.05 Mph)

Sunday, November 20, 2022 12:00 AM Wednesday, January 25, 2023 4:00 PM

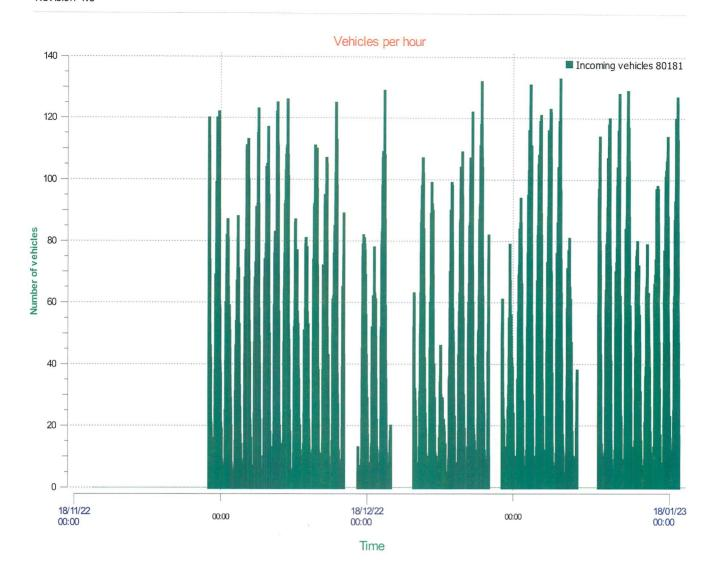
Location:



- Incoming direction (55.00 Mph)

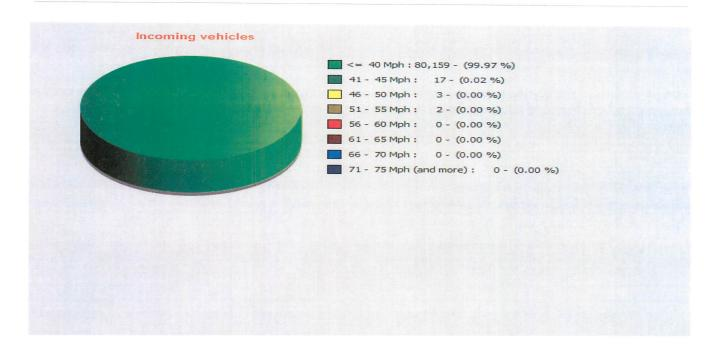
Sunday, November 20, 2022 12:00 AM Wednesday, January 25, 2023 4:00 PM

Location:



Sunday, November 20, 2022 12:00 AM Wednesday, January 25, 2023 4:00 PM

Location:

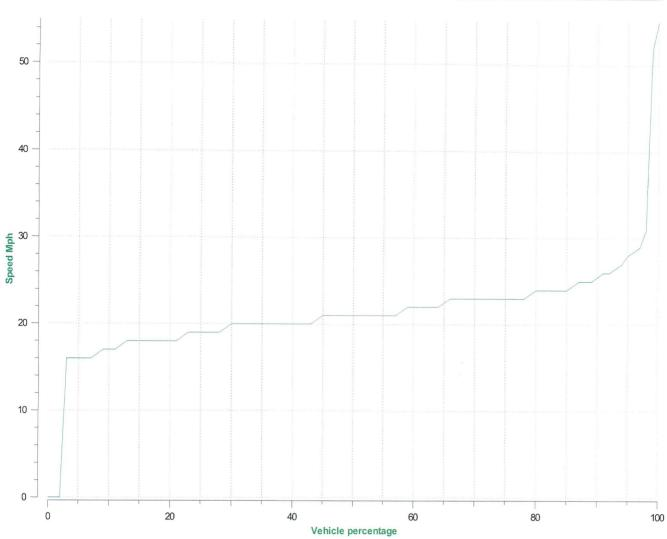


Sunday, November 20, 2022 12:00 AM Wednesday, January 25, 2023 4:00 PM

Location:

Sunday, November 20, 2022 12:00 AM Wednesday, January 25, 2023 4:00 PM

Location:



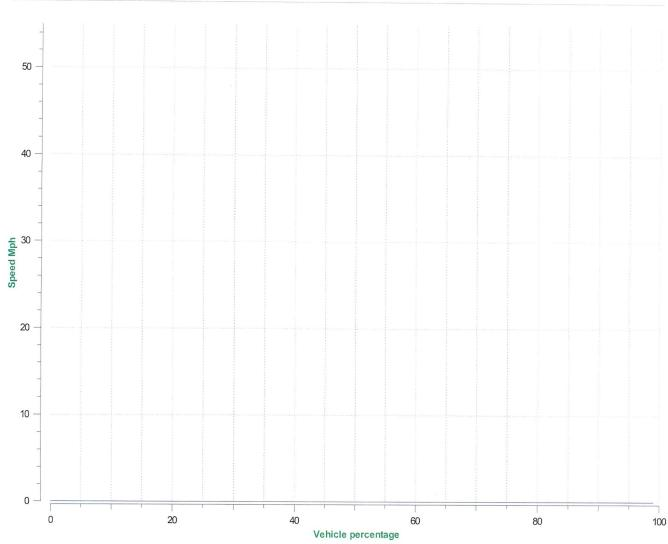
Speed percentiles (incoming)

V30: 20.00Mph **V50:** 21.00Mph **V85:** 24.00Mph

Start date: End date: Sunday, November 20, 2022 12:00 AM

Wednesday, January 25, 2023 4:00 PM

Location:



Speed percentile(outgoing)

V30: 0.00Mph **V50:** 0.00Mph **V85:** 0.00Mph

Start date: End date: Sunday, November 20, 2022 12:00 AM

Wednesday, January 25, 2023 4:00 PM

Location:



TRAFFIC CITITATIONS

2022

TOTAL CITATIONS FOR TRAFFIC RELATED:		128
MALES:	81	
FEMALES:	47	
WHITE:	29	
AMERICAN INDIAN:	87	
OTHER RACE:	12	

Chief of Police Donald F. Babbin, Jr.